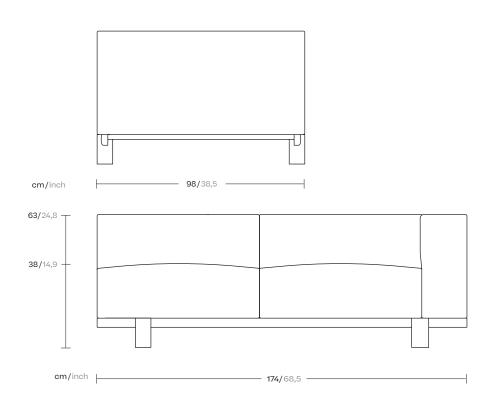
Molo Right corner 2 seater by Rodolfo Dordoni

Each module can be taken apart and re-organised, creating new uses and configurations.

The design is aesthetically minimalistic with intentionally oversized pieces.

On the other hand, the decorative elements have conscientiously not been emphasised in order to give centre stage to the various combinations of fabric, colours and carefully selected details.



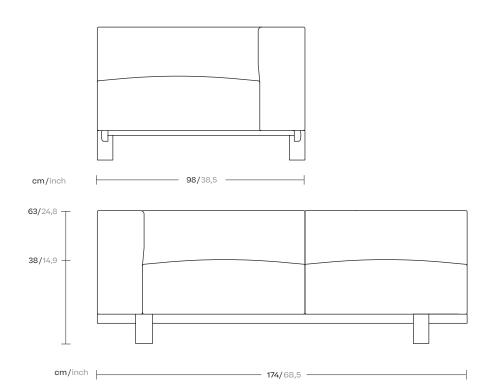


Molo Left corner 2 seater by Rodolfo Dordoni

Each module can be taken apart and re-organised, creating new uses and configurations.

The design is aesthetically minimalistic with intentionally oversized pieces.

On the other hand, the decorative elements have conscientiously not been emphasised in order to give centre stage to the various combinations of fabric, colours and carefully selected details.



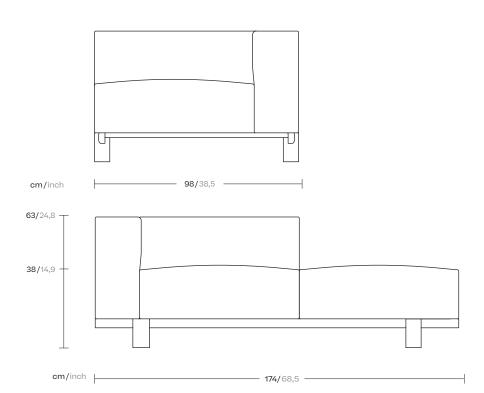


Molo
Left corner
2 seater open
by Rodolfo Dordoni

Each module can be taken apart and re-organised, creating new uses and configurations.

The design is aesthetically minimalistic with intentionally oversized pieces.

On the other hand, the decorative elements have conscientiously not been emphasised in order to give centre stage to the various combinations of fabric, colours and carefully selected details.



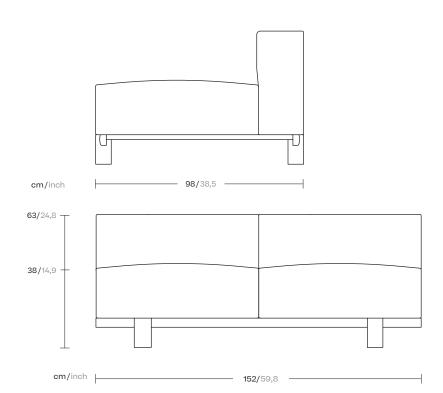


Molo Centre 2 seater by Rodolfo Dordoni

Each module can be taken apart and re-organised, creating new uses and configurations.

The design is aesthetically minimalistic with intentionally oversized pieces.

On the other hand, the decorative elements have conscientiously not been emphasised in order to give centre stage to the various combinations of fabric, colours and carefully selected details.





2/4

Seat/Back Options

2 Seats / 2 Backs 1 Seat / 2 Backs 1 Seat / 1 Back

Legs Options





Teak

Concrete

Piping Options





No Piping

With Piping

3/4

Materials

Fabric Heavy Load 100.000 Cycles, Heavy Load Resistant 1000 Decitex, Kettalize-It, Resist U.v. En-581-4, Easy Clean, Abrasion, Resistance 30.000 Cycles, Quickdry

Aluminium Antioxy, Heavy Load, Resistant En-1421, Kettalize-It, Anti-Scratch, Easy Clean, Flame Retardant M1, Eco Friendly Ecoembes Recycling Process

Teak Teak A-Grade, Eco Friendly Oeko-Tek

Concrete

Maintenance

Clean with mild soap using sponge or cloth. Be gentle while cleaning, do not scrub aggressively the fabric. Once cleaned please make sure you remove soap excess. In case of aggressive stains clean with diluted household bleach.
Clean stains promptly. The longer it remains, more difficult will be to remove.

Once cleaned the fabric steam iron the fabric. Just use steam, be carefull NOT placeing the iron directly in the fabric it will get damage.

Frame Colour Options Terrain Paints Chalk Bone Tuff Mist Flint 678 103 773 734 721 London Clay Mahogany Carbon Lilac Feldspar 737 104 082 Sahara Sepia Terra Rossa Magma Terracota 088 087 086 085 Camomile Aquamarine Indigo Cobalt Jade 106 089 094 091 Onyx Juniper Amazon Bronze Corten 101 092 102 093 727 Claystone Sand Storm Pumice Galena Manganese 741 132 131 105 726

Other





Teak 904



Concrete 880

4/4

Fabric & Cushion Colour Options

Terrain Laminate Fabrics

